CONTINUITY OF CORE ENTROPY OF QUADRATIC POLYNOMIALS

GIULIO TIOZZO

ABSTRACT. The core entropy of polynomials, recently introduced by W. Thurston, is a dynamical invariant which can be defined purely in combinatorial terms, and provides a useful tool to study parameter spaces of polynomials. The theory of core entropy extends the entropy theory for real unimodal maps to complex polynomials: the real segment is replaced by an invariant tree, known as the Hubbard tree, which lives inside the filled Julia set. We prove that the core entropy of quadratic polynomials varies continuously as a function of the external angle in parameter space, answering a question of Thurston.

1. INTRODUCTION

A polynomial $f : \mathbb{C} \to \mathbb{C}$ is *postcritically finite* if the forward orbit of every critical point of f is finite. Then the filled Julia set of f contains a forward invariant, finite topological tree, called the *Hubbard tree* [DH].

Definition 1.1. The core entropy of f is the topological entropy of the restriction of f to its Hubbard tree.

We shall restrict ourselves to quadratic polynomials. Given $\theta \in \mathbb{Q}/\mathbb{Z}$, the external ray at angle θ determines a postcritically finite parameter c_{θ} in the Mandelbrot set [DH]. We define $h(\theta)$ to be the core entropy of $f_{\theta}(z) := z^2 + c_{\theta}$. The main goal of this paper is to prove the following result:

Theorem 1.2. The core entropy function $h : \mathbb{Q}/\mathbb{Z} \to \mathbb{R}$ extends to a continuous function $\mathbb{R}/\mathbb{Z} \to \mathbb{R}$.

The theorem answers a question of W. Thurston, who first introduced and explored the core entropy of polynomials. As Thurston showed, the core entropy function can be defined purely combinatorially, but it displays a rich fractal structure (Figure 1), which reflects the underlying geometry of the Mandelbrot set.

The concept of core entropy generalizes the entropy theory of real quadratic maps, whose monotonicity and continuity go back to Milnor and Thurston [MT], to complex polynomials: indeed, the invariant real segment is replaced by an invariant tree, which captures all the essential dynamics. On the topological side, Hubbard trees have been introduced to classify postcritically finite maps [DH], [Po], and their entropy provides a new tool to study the parameter space of polynomials: for instance, the restriction

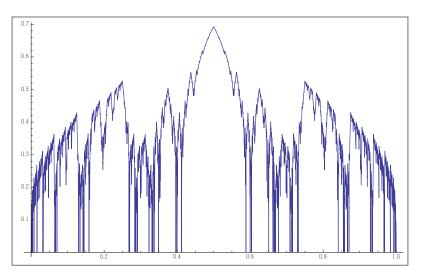


FIGURE 1. The core entropy $h(\theta)$ of quadratic polynomials as a function of the external angle θ (by W. Thurston).

of $h(\theta)$ to non-real veins of the Mandelbrot set is also monotone [Li], which implies that the lamination for the Mandelbrot set can be reconstructed by looking at level sets of h. Note by comparison that the entropy of f_{θ} on its Julia set is equal to log 2, independently of θ , hence it does not give information on the parameter.

Furthermore, the value $h(\theta)$ equals, up to a constant factor, the Hausdorff dimension of the set of biaccessible angles for f_{θ} ([BS], [Ti]). For dendritic Julia sets, the core entropy is also equal to the asymptotic stretch factor of f_{θ} as a rational map [Th1].

1.1. Strategy of proof. A rational external angle θ determines a postcritically finite map f_{θ} , which has a finite Hubbard tree T_{θ} . The simplest way to compute the entropy of $f_{\theta} : T_{\theta} \to T_{\theta}$ is to compute the Markov transition matrix for the map f_{θ} acting on T_{θ} , and take (the logarithm of) its leading eigenvalue: however, this requires knowledge of the topology of T_{θ} , which changes wildly after small perturbations of θ .

In this paper, we shall avoid this issue by using an algorithm, devised by Thurston, which considers instead a larger matrix, whose entries are *pairs* of *postcritical angles* (see Section 3); no knowledge of the topology of the Hubbard tree is required. In order to construct an extension of h, we develop an infinite version of such algorithm, which is defined for *any* angle $\theta \in \mathbb{R}/\mathbb{Z}$. In particular, instead of taking the leading eigenvalue of a transition matrix, we shall encode the possible transitions in a directed graph, which will now have countably many vertices.

1.2. Growth rate of graphs with bounded cycles. Before delving into the details of the construction, we shall develop a few general combinatorial tools to deal with growth rates of countable graphs, which may be of independent interest. We define a countable graph Γ with bounded (outgoing) degree to have *bounded cycles* if it has finitely many closed paths of any given length. In this case, we define the growth rate of Γ as the growth rate with n of the number of closed paths of length n (see Definition 4.2); as it turns out (Theorem 4.3), the inverse of the growth rate equals the smallest zero of the following function P(t), constructed by counting the multi-cycles in the graph:

$$P(t) := \sum_{\gamma \text{ multi-cycle}} (-1)^{C(\gamma)} t^{\ell(\gamma)},$$

where $C(\gamma)$ is the number of components of the multi-cycle γ , and $\ell(\gamma)$ is its length. The power series P(t) is called the *spectral determinant* of Γ . (For the definition of multi-cycle, see Section 4; note that our graphs have finite outgoing degree but possibly infinite ingoing degree, hence the adjacency operator has infinite ℓ^2 -norm and the usual spectral theory (see e.g. [MW]) does not apply).

1.3. Application to core entropy. We shall then apply these combinatorial techniques to the core entropy (Section 8); in particular, we associate to any external angle θ an infinite graph Γ_{θ} as follows.

Let $\theta \in \mathbb{R}/\mathbb{Z}$, and for each $i \geq 1$, let $x_i(\theta) := 2^{i-1}\theta \mod 1$. The vertex set of Γ_{θ} is the set Σ of pairs of integers

$$\Sigma := \{ (i, j) \in \mathbb{N}^2, \ 1 \le i < j \}.$$

We think of each pair (i, j) as representing an arc in the Hubbard tree between the two postcritical points $f_{\theta}^{i}(0)$ and $f_{\theta}^{j}(0)$. The pair (i, j) is called *separated* if the points $x_{i}(\theta)$ and $x_{j}(\theta)$ in S^{1} lie in opposite connected components of $S^{1} \setminus \{\frac{\theta}{2}, \frac{\theta+1}{2}\}$, and *non-separated* otherwise. The reason for this terminology is that, if the Julia set is path connected, a pair is separated if and only if the corresponding arc contains the critical point in its interior.

We then define the edges of Γ_{θ} as follows. If the pair (i, j) is nonseparated, then there is an outgoing edge $(i, j) \rightarrow (i + 1, j + 1)$; if (i, j) is separated, then there are two edges $(i, j) \rightarrow (1, i + 1)$ and $(i, j) \rightarrow (1, j + 1)$. The reason for this construction is that it represents the action of the map f_{θ} on the space of arcs between postcritical points (see Section 3). Finally, we define the extension of the core entropy as

$$h(\theta) := \log r_{\theta}$$

where r_{θ} is the growth rate of Γ_{θ} . We then verify that:

- (1) the growth rate of Γ_{θ} varies continuously as a function of θ (Theorem 8.2);
- (2) the (logarithm of the) growth rate of Γ_{θ} coincides with the core entropy for rational angles (Theorem 8.4).

To prove (1), we show that the spectral determinant $P_{\theta}(t)$ of the graph Γ_{θ} converges in the unit disk, and that its "smallest zero" $s(\theta)$ is related to the core entropy by

$$h(\theta) = -\log s(\theta)$$

We then show that essentially the coefficients of the Taylor expansion of $P_{\theta}(t)$ vary continuously with θ : the result follows by Rouché's theorem.

As a corollary of our method, we shall prove that the entropy function is actually Hölder continuous at rational angles θ such that $h(\theta) > 0$; using renormalization, we prove that h is not Hölder continuous where $h(\theta) = 0$ (see Section 8.3).

Let us remark that, as a consequence of monotonicity along veins and Theorem 1.2, the continuous extension we define also coincides with the core entropy for parameters which are not necessarily postcritically finite, but for which the Julia set is locally connected and the Hubbard tree is topologically finite.

1.4. **Remarks.** The core entropy of polynomials was introduced by W. Thurston around 2011 (even though there are earlier related results, e.g. [Pe], [AF], [Li]) but most of the theory is yet unpublished (with the exception of Section 6 in [Th3]). Several people are now collecting his writings and correspondence into a foundational paper [TBGHKTT]. In particular, the validity of Thurston's algorithm has been proven by Tan L., Gao Y., and W. Jung (see [Ga], [Ju]). Continuity of the core entropy along principal veins in the Mandelbrot set is proven by the author in [Ti], and along all veins by W. Jung [Ju]. Note that the previous methods used for veins do not easily generalize, since the topology of the tree is constant along veins but not globally. After [MT], alternative proofs of monotonicity and continuity of entropy for real maps are given in [Do2], [Ts]; the present proof independently yields continuity. Biaccessible external angles and their dimension have been discussed in [Za], [Zd], [Sm], [BS], [MS].

The method we use to count closed paths in the graph bears many similarities with the theory of dynamical zeta functions [AM], and several forms of the spectral determinant are used in thermodynamic formalism (see e.g. [Ru], [PP]). Moreover, the spectral determinant P(t) we use is an infinite version of the *clique polynomial* used in [Mc] to study finite directed graphs with small entropy.

Recently, an independent argument for continuity was presented in the preprint [DS]. There, an extension of the core entropy is defined as the growth rate of the number of precritical points on the arc $[-\alpha, \alpha]$ in the Hubbard tree. This approach generalizes the *lap counting* technique for multimodal interval maps, and a priori it is not obvious that their extension coincides with ours: however, the two functions must be a posteriori the same as they both extend continuously the core entropy defined for rational angles.

Even though in this paper we focus on quadratic polynomials, the core entropy is defined similarly for postcritically finite polynomials of any degree. Moreover, our methods appear to generalize to this case; indeed, by recording which pairs of postcritical angles are separated, it is possible to define in general an infinite graph whose growth rate is related to the core entropy. The main difference is that one has to introduce more labels to keep track of the several critical orbits, so the combinatorics of the transition rules becomes more involved. Note that in the higher degree case one may, at least in principle, use the level sets of the entropy function to *define* a notion of wakes, which could be useful as, differently from the quadratic case, the vein structure of the parameter space is still not well understood. A detailed study of the higher degree case will appear in a forthcoming paper.

1.5. Acknowledgments. I wish to thank C. T. McMullen for useful conversations, and W. Jung, D. Thurston, and the referee for helpful comments on the manuscript. I am especially grateful to Tan Lei, in particular for explaining to me W. Thurston's work.

2. Preliminaries

We consider the family of quadratic polynomials

$$f_c(z) := z^2 + c, \qquad c \in \mathbb{C}.$$

Let us now recall a few basic facts about their dynamics: see [DH] for details. Each map $f_c(z)$ has a unique critical point z = 0. The filled Julia set $K(f_c)$ of f_c is the set of points $z \in \mathbb{C}$ which have bounded forward orbit under f_c . The Julia set of f_c is the boundary of $K(f_c)$, and the connected components of the interior of $K(f_c)$ are called bounded Fatou components. The parameter c is called postcritically finite if the forward orbit of the critical point is finite; in particular, c is called a Misiurewicz parameter if the critical point of f_c is strictly preperiodic, and superattracting if the critical point is purely periodic. The Mandelbrot set M is the set of parameters $c \in \mathbb{C}$ such that the Julia set of f_c is connected (equivalently, such that the forward orbit of the critical point is the critical point is bounded).

2.1. Hyperbolic components. A periodic cycle for a quadratic polynomial f_c is a finite set z_1, \ldots, z_p such that $f_c(z_k) = z_{k+1}$ for each $k = 1, \ldots, p$, and $z_{p+1} = z_1$. The multiplier of the cycle is $\lambda := (f_c^p)'(z_1)$, and the periodic cycle is called *attracting* if $|\lambda| < 1$.

A quadratic polynomial is called *hyperbolic* if its critical point tends to an attracting periodic cycle under forward iteration. The set of parameters $c \in \mathbb{C}$ such that f_c is hyperbolic is open, and each connected component is called a *hyperbolic component*. Each hyperbolic component W has an associated *multiplier map* $\lambda_W : W \to \mathbb{D}$ which sends each parameter $c \in W$ to the multiplier of the unique attracting cycle of f_c . The multiplier map is a conformal isomorphism between W and the unit disk \mathbb{D} , and extends to a continuous map $\overline{\lambda_W} : \overline{W} \to \overline{\mathbb{D}}$. We define the *center* of W to be the

parameter $c(W) := \lambda_W^{-1}(0)$ (the unique superattracting parameter in W), and the *root* of W as $r(W) := \overline{\lambda_W}^{-1}(1)$.

2.2. External rays. Following Douady and Hubbard, we consider the unique Riemann map $\Phi : \mathbb{C} \setminus \overline{\mathbb{D}} \to \mathbb{C} \setminus M$ with $\Phi(\infty) = \infty$ and $\Phi'(\infty) > 0$. For each $\theta \in \mathbb{R}/\mathbb{Z}$, the set $R_M(\theta) := \Phi(\{\rho e^{2\pi i}, \rho > 0\})$ is called the *external ray at angle* θ . An external ray $R_M(\theta)$ is said to *land* at x if $\lim_{\rho \to 1^+} \Phi(\rho e^{2\pi i\theta}) = x$.

It is known that whenever θ is rational, the angle $R_M(\theta)$ lands, and we use this fact to associate to each rational angle $\theta \in \mathbb{Q}/\mathbb{Z}$ a postcritically finite quadratic polynomial f_{θ} . Let $\theta = \frac{p}{q}$ be a rational number, with (p,q) =1. If the denominator q is even, then the external ray $R_M(\theta)$ lands at a Misiurewicz parameter c_{θ} , and we define $f_{\theta} = f_{c_{\theta}}$ to be the corresponding quadratic polynomial. If q is odd, then the ray $R_M(\theta)$ lands at the root of a hyperbolic component W_{θ} ; in this case, we define f_{θ} to be the superattracting quadratic polynomial corresponding to the center of W_{θ} . It is conjectured that all external rays land, and that M is locally connected.

2.3. Regulated arcs and Hubbard trees. If f is postcritically finite, then its filled Julia set K(f) is connected and locally connected, hence pathconnected. If f is Misiurewicz, then the interior of K(f) is empty, and there exists a unique arc inside K(f) between any two points of K(f). If f is superattracting, each bounded Fatou component U is biholomorphic to a disk and contains exactly one point p in the backward orbit of the critical point; thus, there exists, up to rotation, a unique biholomorphism $\phi_U: U \to \mathbb{D}$ such that $\phi_U(p) = 0$. A radial arc in U is a set of the form $\{\phi_U(re^{2\pi it}), 0 \le r \le a\}$ for a fixed angle t; it is well-defined as ϕ_U is unique up to rotation. An arc I inside K is regulated if for each bounded Fatou component U, the intersection $I \cap \overline{U}$ is either empty, a point, or a union of radial arcs. Given any two points $x, y \in K(f)$, there exists a unique regulated arc inside the filled Julia set with endpoints x and y. Such an arc will be denoted as [x, y].

Definition 2.1. Let f be a quadratic polynomial whose Julia set is connected and locally connected, and let c_0 be its critical point. The Hubbard tree of f is the union of the regulated arcs $[f^i(c_0), f^j(c_0)]$ for all $i, j \ge 0$.

If f is postcritically finite, then the Hubbard tree is a finite topological tree (see Figure 2), and it is forward invariant under f.

2.4. The abstract Mandelbrot set. Let us define the equivalence relation $\sim \text{ on } \mathbb{Q}/\mathbb{Z}$ by declaring that $s \sim t$ if the rays $R_M(s)$ and $R_M(t)$ land at the same point. Each equivalence class is finite, and by identifying the angle θ with the point $e^{2\pi i\theta}$ on the boundary of \mathbb{D} , the Poincaré convex hull of each equivalence class is an ideal polygon in the unit disk (it may be a single point or a single geodesic, if the equivalence class contains at most two points). The closure of the union of the boundaries of all these polygons is a lamination in \mathbb{D} , and it induces an equivalence relation on the closed

disk $\overline{\mathbb{D}}$. The quotient $M_{abs} := \overline{\mathbb{D}} / \sim$ is a compact, locally connected space, known as the *abstract Mandelbrot set*, and it is conjecturally homeomorphic to M. For more details, see [Th2].

Note that, as two rational rays landing at the same parameter determine the same core entropy, and as a consequence of our main continuity result, the core entropy function h descends to a continuous function $M_{abs} \to \mathbb{R}$.

3. Thurston's Algorithm

The motivation for our combinatorial construction is Thurston's algorithm to compute the core entropy for rational angles, which we shall now describe.

Let $\theta \in \mathbb{Q}/\mathbb{Z}$ be a rational number. Then the external ray at angle θ in the Mandelbrot set lands at a Misiurewicz parameter, or at the root of a hyperbolic component: let $f = f_{\theta}$ denote the corresponding postcritically finite quadratic map, as defined in Section 2.2 (in this section, everything depends on θ , but we omit the subscripts to make notation lighter). We shall call c_0 the critical point of f, and for each $i \geq 1$, $c_i := f^i(c_0)$ the i^{th} iterate of the critical point.

It is possible to compute the core entropy of f by writing the Markov transition matrix for the action of f on the Hubbard tree, and take the logarithm of its leading eigenvalue. However, given the external angle θ it is quite complicated to figure out the topology of the tree: the following algorithm circumvents this issue by looking at pairs of external angles.

In order to explain the algorithm in more detail, let us remark that a rational angle θ is eventually periodic under the doubling map $g(x) := 2x \mod 1$; that is, there exist integers $p \ge 1$ and $q \ge 0$ such that the elements of the set $\mathcal{O} := \{\theta, 2\theta, \dots, 2^{p+q-1}\theta\}$ are all distinct modulo 1, and $2^{p+q}\theta \equiv 2^{q}\theta \mod 1$. The elements of \mathcal{O} will be called *postcritical angles*; the number p is called the *period* of θ , and q is the *pre-period*. If q = 0, we shall call θ *purely periodic*. Denote by P_{θ} the partition of the circle $S^1 = \mathbb{R}/\mathbb{Z}$ in the two intervals

$$S^1 = \left[\frac{\theta}{2}, \frac{\theta+1}{2}\right) \cup \left[\frac{\theta+1}{2}, \frac{\theta}{2}\right).$$

Moreover, for each *i* let us denote $x_i(\theta) := 2^{i-1}\theta \mod 1$, which we consider as a point in S^1 .

Let us now construct a matrix M_{θ} which will be used to compute the core entropy. Denote $V_{\mathcal{O}}$ the set of unordered pairs of (distinct) elements of \mathcal{O} : this is a finite set, an element of which will be denoted by $\{x_i, x_j\}$. We now define a linear map $M_{\theta} : \mathbb{R}^{V_{\mathcal{O}}} \to \mathbb{R}^{V_{\mathcal{O}}}$ by defining it on basis vectors in the following way:

• if x_i and x_j belong to the same element of the partition P_{θ} , or at least one of them lies on the boundary, we shall say that the pair $\{x_i, x_j\}$ is *non-separated*, and define

$$M_{\theta}(\{x_i, x_j\}) := \{x_{i+1}, x_{j+1}\};\$$

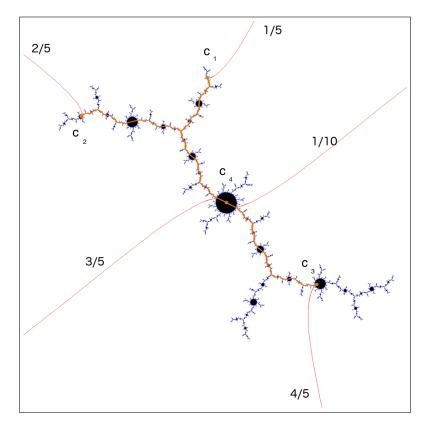


FIGURE 2. The Hubbard tree for the postcritically finite quadratic polynomial with characteristic angle $\theta = 1/5$. In this case, the critical point has period 4, and the tree is a tripod which is the union of the two regulated arcs $[c_1, c_3]$ and $[c_2, c_3]$.

• if x_i and x_j belong to the interiors of two different elements of P_{θ} , then we say that $\{x_i, x_j\}$ is *separated*, and define

$$M_{\theta}(\{x_i, x_j\}) := \{x_1, x_{i+1}\} + \{x_1, x_{j+1}\}$$

(in order to define the formulas in all cases, we shall set $\{x, y\} = 0$ whenever x = y).

By abuse of notation, we shall also denote M_{θ} the matrix representing the linear map M_{θ} in the standard basis. Since M_{θ} has non-negative entries, it has a real leading eigenvalue. As suggested by Thurston in his correspondence, the leading eigenvalue of M_{θ} gives the core entropy:

Theorem 3.1 (Thurston; Tan-Gao; Jung). Let θ be a rational angle. Then the core entropy $h(\theta)$ of the quadratic polynomial of external angle θ is related to the largest real eigenvalue λ of the matrix M_{θ} by the formula

$$h(\theta) = \log \lambda.$$

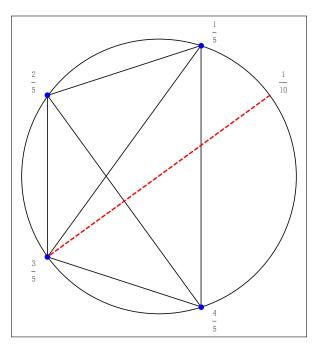


FIGURE 3. The graph G used to compute the entropy, for $\theta = 1/5$. The vertices of G are the blue points, which correspond to postcritical angles, and the edges of G are the black chords. The dashed red line connects $\theta/2$ to $(\theta + 1)/2$ and determines the partition P_{θ} : pairs of postcritical angles are separated if and only if the chord joining them crosses the dashed line. For instance, the chord $\{1/5, 2/5\}$ is non-separated, and its image is the chord $\{2/5, 4/5\}$. On the other hand, the chord $\{1/5, 4/5\}$ is separated, hence its image is the union of $\{2/5, 1/5\}$ and $\{1/5, 3/5\}$.

The explanation of this algorithm is the following. Let G be a complete graph whose vertices are labeled by elements of \mathcal{O} , and which we shall consider as a topological space. (More concretely, we can take the unit disk and draw segments between all possible pairs of postcritical angles on the unit circle: the union of all such segments is a model for G (see Figure 3)).

Let us denote by T the Hubbard tree of f. We define a continuous map $\Phi: G \to T$ which sends the edge with vertices x_i, x_j homeomorphically to the regulated arc $[c_i, c_j]$ in T (except in the case $c_i = c_j$, where we map the entire edge to a single point). Finally, we lift the dynamics $f: T \to T$ to a map $L: G \to G$ such that $\Phi \circ L = f \circ \Phi$. In order to do so, note that:

• if the pair of angles $\{x_i, x_j\}$ is non-separated, then f maps the arc $[c_i, c_j]$ homeomorphically onto $[c_{i+1}, c_{j+1}]$; hence to define L we have to lift f so that it maps the edge $[x_i, x_j]$ homeomorphically onto $[x_{i+1}, x_{j+1}]$;

• if instead $\{x_i, x_j\}$ is separated, then the critical point c_0 lies on the regulated arc $[c_i, c_j]$ in the Hubbard tree; thus, f maps the arc $[c_i, c_j] = [c_i, c_0] \cup [c_0, c_j]$ onto $[c_{i+1}, c_1] \cup [c_1, c_{j+1}]$; so we define Lby lifting f so that it maps $[x_i, x_j]$ continuously onto the union $[x_{i+1}, x_1] \cup [x_1, x_{j+1}]$.

The map L is a Markov map of a topological graph, hence its entropy is the logarithm of the leading eigenvalue of its transition matrix, which is by construction the matrix M_{θ} . In the case where θ is purely periodic, one can prove that the map Φ is surjective and finite-to-one, and semiconjugates the dynamics L on G to the dynamics f on T, hence

$$h(f,T) = h(L,G) = \log \lambda.$$

More care is needed in the pre-periodic case, since Φ can collapse arcs to points (for details, see [Ga], [Ju], or [TBGHKTT]).

Note that the matrix M_{θ} and the original transition matrix of the action of f on the tree are related as follows. Let $\mathcal{I} := \{I_1, \ldots, I_k\}$ denote the subdivision of the tree T_{θ} in intervals which have disjoint interiors, and whose endpoints are either points in the postcritical orbit or branch points. Then there is a linear map $N_{\theta} : \mathbb{R}^{\mathcal{I}} \to \mathbb{R}^{\mathcal{I}}$ which represents the transitions with respect to this partition. Given a pair of postcritical angles, we consider the arc between the two landing points, and decompose it as the sum of elements of \mathcal{I} . This defines a projection map $\pi : \mathbb{R}^{V_{\mathcal{O}}} \to \mathbb{R}^{\mathcal{I}}$, which by construction intertwines the two linear maps: $\pi \circ M_{\theta} = N_{\theta} \circ \pi$. Since π is surjective, elementary linear algebra shows that the characteristic polynomial of N_{θ} divides the characteristic polynomial of M_{θ} , and similarly the two minimal polynomials divide each other.

In general, none of these polynomials are irreducible: in fact, renormalizable maps always produce reducible polynomials, but there are also nonrenormalizable examples where the characteristic and minimal polynomials of N_{θ} are reducible (e.g. $\theta = 53/127$, see [Ti2], Section 7.3).

4. Graphs

In the following, by graph we mean a directed graph Γ , i.e. a set V of vertices (which will be finite or countable) and a set E of edges, such that each edge e has a well-defined source $s(e) \in V$ and a target $t(e) \in V$ (thus, we allow edges between a vertex and itself, and multiple edges between two vertices). Given a vertex v, the set Out(v) of its outgoing edges is the set of edges with source v. The outgoing degree of v is the cardinality of Out(v); a graph is locally finite if the outgoing degree of all its vertices is finite, and has bounded outgoing degree if there is a uniform upper bound $d < \infty$ on the outgoing degree of all its vertices. Note that we do not require that the ingoing degree is finite, and indeed in our application we will encounter graphs with vertices having countably many ingoing edges.

We denote as $V(\Gamma)$ the set of vertices of Γ , and as $E(\Gamma)$ its set of edges. Moreover, we denote as $\#(v \to w)$ the number of edges from vertex v to vertex w.

A path in the graph based at a vertex v is a sequence (e_1, \ldots, e_n) of edges such that $s(e_1) = v$, and $t(e_i) = s(e_{i+1})$ for $1 \le i \le n-1$. The length of the path is the number n of edges, and the set of vertices $\{s(e_1), \ldots, s(e_n)\} \cup$ $\{t(e_n)\}$ visited by the path is called its vertex-support, or just support for simplicity. Similarly, a closed path based at v is a path (e_1, \ldots, e_n) such that $t(e_n) = s(e_1) = v$. Note that in this definition a closed path can intersect itself, i.e. two of the sources of the e_i can be the same $(s(e_i) = s(e_j))$; moreover, closed paths with different starting vertices will be considered to be different.

On the other hand, a simple cycle is a closed path which does not selfintersect, modulo cyclical equivalence: that is, a simple cycle is a closed path (e_1, \ldots, e_n) such that $s(e_i) \neq s(e_j)$ for $i \neq j$, and two such paths are considered the same simple cycle if the edges are cyclically permuted, i.e. (e_1, \ldots, e_n) and $(e_{k+1}, \ldots, e_n, e_1, \ldots, e_k)$ designate the same simple cycle. Finally, a *multi-cycle* is the union of finitely many simple cycles with pairwise disjoint (vertex-)supports. The length of a multi-cycle is the sum of the lengths of its components.

Given a countable graph with bounded outgoing degree, we define the *adjacency operator* $A : \ell^1(V) \to \ell^1(V)$ on the space of summable sequences indexed by the vertex set V. In fact, for each vertex $i \in V$ we consider the sequence $g_i \in \ell^1(V)$ which is 1 at position i and 0 otherwise, and define for each $j \in V$ the j^{th} component of the vector Ag_i to be

$$(Ag_i)_j := \#(i \to j)$$

equal to the number of edges from i to j. Since the graph has bounded outgoing degree, the above definition can actually be extended to all $\ell^1(V)$, and the operator norm of A induced by the ℓ^1 -norm is bounded above by the outgoing degree d of the graph. Moreover note that for each pair i, j of vertices and each n, the coefficient $(A^n g_i)_j$ equals the number of paths of length n from i to j.

Definition 4.1. We say a countable graph Γ has bounded cycles if it has bounded outgoing degree and for each positive integer n, Γ has finitely many simple cycles of length n.

Note that, if Γ has bounded cycles, then for each n it has also a finite number of closed paths of length n, since the support of any closed path of length n is contained in the union of the supports of simple cycles with length $\leq n$. Thus, for such graphs we shall denote the number of closed paths of length n as

$$C(\Gamma, n).$$

Note that in this case the trace $Tr(A^n)$ is also well-defined for each n, and equal to $C(\Gamma, n)$.

Definition 4.2. If Γ is a graph with bounded cycles, we define the growth rate $r = r(\Gamma)$ as the exponential growth rate of the number of its closed paths: that is,

$$r := \limsup_{n} \sqrt[n]{C(\Gamma, n)}.$$

4.1. The spectral determinant. If Γ is a finite graph with adjacency matrix A, then its characteristic polynomial is $Q(t) := \det(tI - A)$, and its roots are the eigenvalues of A. In what follows, we work with the related polynomial

$$P(t) := \det(I - tA)$$

which we call the *spectral determinant* of Γ . We shall now extend the theory to countable graphs with bounded cycles.

It is known that the spectral determinant P(t) of a finite graph Γ is related to its multi-cycles by the following formula (see e.g. [CDS]):

(1)
$$P(t) = \sum_{\gamma \text{ multi-cycle}} (-1)^{C(\gamma)} t^{\ell(\gamma)}$$

where $\ell(\gamma)$ denotes the length of the multi-cycle γ , while $C(\gamma)$ is the number of connected components of γ .

If Γ is now a graph with countably many vertices and bounded cycles, then the number of multi-cycles of any given length is finite, hence the formula (1) above is still defined as a formal power series. Note that we include also the empty cycle, which has zero components and zero length, hence P(t)begins with the constant term 1.

Now, let $K(\Gamma, n)$ denote the number of multi-cycles of length n in Γ , and let us define

$$\sigma := \limsup_{n} \sqrt[n]{K(\Gamma, n)}$$

its growth rate. Then the main result of this section is the following:

Theorem 4.3. Let Γ be a graph with countably many vertices and bounded cycles, let r be the growth rate of Γ , and let σ be the growth rate of the number of its multi-cycles. Suppose we have $\sigma \leq 1$; then the formula (1) defines a holomorphic function P(z) in the unit disk |z| < 1. Moreover, the function P(z) is non-zero in the disk $|z| < r^{-1}$; if r > 1, we also have $P(r^{-1}) = 0$.

The proof uses in a crucial way the following combinatorial statement.

Lemma 4.4. Let Γ be a countable graph with bounded cycles, and A its adjacency operator. Then we have the equalities of formal power series

$$\frac{1}{P(t)} = \exp\left(\sum_{m=1}^{\infty} \frac{\operatorname{Tr}(A^m)}{m} t^m\right) = \sum_{\substack{N \in \mathbb{N} \\ (m_1, \dots, m_N) \in (\mathbb{N}^+)^N}} \frac{\operatorname{Tr}(A^{m_1}) \cdots \operatorname{Tr}(A^{m_N})}{m_1 \cdots m_N N!} t^{m_1 + \dots + m_N}$$

where P(t) is the spectral determinant.

Proof. Note that, since P(t) is a power series with non-zero constant term, then 1/P(t) is indeed a well-defined power series. The second equality is just obtained by expanding the exponential function in a power series. To prove the first equality, let us first suppose Γ is a finite graph with n vertices, and let $\lambda_1, \ldots, \lambda_n$ be the eigenvalues of its adjacency matrix (counted with algebraic multiplicity). Then $P(t) = \prod_{i=1}^{n} (1 - \lambda_i t)$ hence

$$\log(1/P(t)) = \sum_{i=1}^{n} -\log(1-\lambda_i t) = \sum_{i=1}^{n} \sum_{m=1}^{\infty} \frac{\lambda_i^m t^m}{m} = \sum_{m=1}^{\infty} \frac{t^m (\sum_{i=1}^{n} \lambda_i^m)}{m}$$

hence the claim follows since $\sum_{i=1}^{n} \lambda_i^m = \text{Tr}(A^m)$. Now, let Γ be infinite with bounded cycles, and let $M \geq 1$. Note that both sides of the equation depend, modulo t^{M+1} , only on multi-cycles of length $\leq M$, which by the bounded cycle condition are supported on a finite subgraph Γ_M . Thus by applying the previous proof to Γ_M we obtain equality modulo t^{M+1} , and since this holds for any M the claim is proven. Proof of Theorem 4.3. By the root test, the radius of convergence of $\phi(t) :=$ $\sum \frac{\operatorname{Tr}(A^m)}{m} t^m$ is r^{-1} . Thus, since the exponential function has infinite radius of convergence, the radius of convergence of $\exp(\phi(t))$ is at least r^{-1} , and

since $\exp(t) = 1 + t + \psi(t)$ where $\psi(t)$ has positive coefficients, the radius of convergence of $\exp(\phi(t))$ is exactly equal to r^{-1} .

Hence, by Lemma 4.4, the radius of convergence of 1/P(t) around t = 0is also r^{-1} . On the other hand, since $\sigma \leq 1$, then by the root test the power series P(t) converges inside the unit disk, and defines a holomorphic function; thus, 1/P(t) is meromorphic for |t| < 1, and holomorphic for $|t| < r^{-1}$, hence $P(t) \neq 0$ if $|t| < r^{-1}$. Moreover, if r > 1, then the radius of convergence of 1/P(t) is equal to the smallest modulus of one of its poles, hence r^{-1} is the smallest modulus of a zero of P(t). Finally, since 1/P(t)has all its Taylor coefficients real and nonnegative, the smallest modulus of its poles must also be a pole, so $P(r^{-1}) = 0$. \square

Lemma 4.5. If Γ is a finite graph, then its growth rate equals the largest real eigenvalue of its adjacency matrix.

Proof. Note that, by the Perron-Frobenius theorem, since the adjacency matrix is non-negative, it has at least one real eigenvalue whose modulus is at least as large as the modulus of any other eigenvalue. Moreover, if λ is the largest real eigenvalue, then λ^{-1} is the smallest root of the spectral determinant P(t), hence the claim follows from Theorem 4.3.

5. Weak covers of graphs

Let Γ_1, Γ_2 be two (locally finite) graphs. A graph map from Γ_1 to Γ_2 is a map $\pi: V(\Gamma_1) \to V(\Gamma_2)$ on the vertex sets and a map on edges $\pi: E(\Gamma_1) \to$ $E(\Gamma_2)$ which is compatible, in the sense that if the edge e connects v to w in Γ_1 , then the edge $\pi(e)$ connects $\pi(v)$ to $\pi(w)$ in Γ_2 . We shall usually denote such a map as $\pi: \Gamma_1 \to \Gamma_2$.

A weak cover of graphs is a graph map $\pi: \Gamma_1 \to \Gamma_2$ such that:

- the map $\pi: V(\Gamma_1) \to V(\Gamma_2)$ between the vertex sets is surjective;
- the induced map $\pi : Out(v) \to Out(\pi(v))$ between outgoing edges is a bijection for each $v \in V(\Gamma_1)$.

Note that the map between outgoing edges is defined because π is a graph map, and π also induces a map from paths in Γ_1 to paths in Γ_2 . As a consequence of the definition of weak cover, we have the following *unique* path lifting property:

Lemma 5.1. Let $\pi : \Gamma_1 \to \Gamma_2$ be a weak cover of graphs. Then given $v \in V(\Gamma_1)$ and $w = \pi(v) \in V(\Gamma_2)$, for every path γ in Γ_2 based at w there is a unique path $\tilde{\gamma}$ in Γ_1 based at v such that $\pi(\tilde{\gamma}) = \gamma$.

Proof. Let $\gamma = (e_1, \ldots, e_n)$ be a path in Γ_2 based at w. Since the map $Out(v) \to Out(w)$ is a bijection, there exists exactly one edge $f_1 \in Out(v)$ such that $\pi(f_1) = e_1$. By compatibility, the target u of f_1 projects to the target of e_1 , hence we can apply the same reasoning and lift the second edge e_2 uniquely starting from u, and so on.

An immediate consequence of the property is the following

Lemma 5.2. Each graph map $\pi : \Gamma_1 \to \Gamma_2$ induces a map

 $\Pi_{n,v}: \left\{ \begin{array}{c} \text{closed paths in } \Gamma_1 \text{ of} \\ \text{length } n \text{ based at } v \end{array} \right\} \to \left\{ \begin{array}{c} \text{closed paths in } \Gamma_2 \text{ of} \\ \text{length } n \text{ based at } \pi(v) \end{array} \right\}$

for each $v \in V(\Gamma_1)$ and each $n \ge 1$. Moreover, if π is a weak cover, then $\prod_{n,v}$ is injective.

5.1. Quotient graphs. A general way to construct weak covers of graphs is the following. Let ~ be an equivalence relation on the vertex set V of a locally finite graph, and denote by \overline{V} the set of equivalence classes of vertices. Such an equivalence relation is called *edge-compatible* if whenever $v_1 \sim v_2$, for any vertex w the total number of edges from v_1 to the members of the equivalence class of w equals the total number of edges from v_2 to the members of the equivalence class of w. When we have such an equivalence relation, we can define a quotient graph $\overline{\Gamma}$ with vertex set \overline{V} . Namely, we denote for each $v, w \in V$ the respective equivalence classes as [v] and [w], and define the number of edges from [v] to [w] in the quotient graph to be

$$#([v] \to [w]) := \sum_{u \in [w]} #(v \to u).$$

By definition of edge-compatibility, the above sum does not depend on the representative v chosen inside the class [v]. Moreover, it is easy to see that the quotient map

 $\pi:\Gamma\to\overline{\Gamma}$

is a weak cover of graphs.

Let us now relate the growth of a graph to the growth of its weak covers.

Lemma 5.3. Let $\pi : \Gamma_1 \to \Gamma_2$ be a weak cover of graphs with bounded cycles, and $S \neq \emptyset$ a finite set of vertices of Γ_1 .

(1) Suppose that every closed path in Γ_1 passes through S. Then for each n we have the estimate

$$C(\Gamma_1, n) \le n \cdot \# S \cdot C(\Gamma_2, n)$$

which implies

$$r(\Gamma_1) \leq r(\Gamma_2).$$

(2) Suppose that \mathcal{G} is a set of closed paths in Γ_2 such that each $\gamma \in \mathcal{G}$ crosses at least one vertex w with the property that: the set $S_w := \pi^{-1}(w) \cap S$ is non-empty, and any lift of γ from an element of S_w ends in S_w . Then there exists $L \geq 0$, which depends on S, such that for each n we have

$$#\{\gamma \in \mathcal{G} : \operatorname{length}(\gamma) = n\} \le n \sum_{k=0}^{L} C(\Gamma_1, n+k).$$

Proof. (1) Let γ be a closed path in Γ_1 of length n, based at v. Let now v_0 be the first vertex of γ which belongs to S (by hypothesis, there is one). If we call γ_0 the cyclical permutation of γ based at v_0 , the projection of γ_0 to Γ_2 now yields a closed path γ' in Γ_2 which is based at $v' = \pi(v_0) \in \pi(S)$. Now note that for each such pair (γ', v') , there are at most #S possible choices for $v_0 \in \pi^{-1}(v') \in S$; then, given v_0 there is a unique lift of γ' from v_0 , and n possible choices for the vertex v on that lift, giving the estimate.

(2) Recall first that in every directed graph Γ we can define a preorder relation on the set of vertices by declaring that $v \leq_{\Gamma} w$ if there exists a path (possibly of length zero if v = w) from w to v.

Now, let us consider a pair (v_1, v_2) of elements of S. Either there is no path from v_1 to v_2 , or $v_2 \leq_{\Gamma_1} v_1$; in the second case, we choose some path (possibly of length zero) from v_1 to v_2 and denote it as $\gamma(v_1, v_2)$. Then the set $\mathcal{P} := \{\gamma(v_1, v_2) : v_1, v_2 \in S, v_2 \leq_{\Gamma_1} v_1\}$ of such paths is finite, and let L be the maximum length of an element of \mathcal{P} .

Let now $\gamma \in \mathcal{G}$ be a closed path in Γ_2 (based at some vertex w_0). By hypothesis, γ passes through some vertex w such that $S_w = \pi^{-1}(w) \cap S \neq \emptyset$, and each lift of γ from an element of S_w ends in S_w . Let us now pick a vertex v in S_w which is minimal for the preorder \leq_{Γ_1} among the elements of S_w (it exists since S_w is finite).

Let us lift the path γ to a path $\tilde{\gamma}$ in Γ_1 based at v, and let u be the endpoint of $\tilde{\gamma}$. By hypothesis, u must also lie in S_w , hence $u \leq_{\Gamma_1} v$. Thus, by minimality of v we must also have $v \leq_{\Gamma_1} u$, hence there exists a path from u to v, in particular the path $\gamma(u, v) \in \mathcal{P}$ previously chosen. Now, the concatenation $\gamma' = \tilde{\gamma} \cup \gamma(u, v)$ is a closed path in Γ_1 based at v and of length between n and n + L. Thus we have a map

$$\left\{ \begin{array}{c} \text{closed paths of } \mathcal{G} \\ \text{of length } n \end{array} \right\} \rightarrow \left\{ \begin{array}{c} \text{closed paths in } \Gamma_1 \\ \text{of length } \in \{n, \dots, n+L\} \end{array} \right\}$$

given by $(\gamma, w_0) \mapsto (\gamma', v)$. We claim that the fibers of this map have cardinality at most n, which proves the lemma. Indeed, v determines w as $w = \pi(v)$, and γ' determines γ , since γ is the path given by the first n edges of $\pi(\gamma')$ starting at w. Finally, there are at most n choices for the starting point w_0 on γ , completing the proof of the claim. \Box

An immediate corollary of the Lemma is the following, when Γ_1 and Γ_2 are both finite.

Lemma 5.4. Let Γ_1, Γ_2 be finite graphs, and $\pi : \Gamma_1 \to \Gamma_2$ a weak cover. Then the growth rate of Γ_1 equals the growth rate of Γ_2 .

Proof. Apply the lemma with $S = V(\Gamma_1)$, and \mathcal{G} equal to the set of all closed paths in Γ_2 .

6. Wedges

Let us consider the set $\Sigma := \{(i, j) \in \mathbb{N}^2 : 1 \leq i < j\}$ of pairs of distinct positive integers. The set Σ will be sometimes called the *wedge* and, given an element $v = (i, j) \in \Sigma$, the coordinate *i* will be called the *height* of *v*, while the coordinate *j* will be called the *width* of *v*. The terminology becomes more clear by looking at Figure 4.

$$(4,5) \qquad \cdots \\ (3,4) \qquad (3,5) \qquad \cdots \\ (2,3) \qquad (2,4) \qquad (2,5) \qquad \cdots \\ ,2) \qquad (1,3) \qquad (1,4) \qquad (1,5) \qquad \cdots$$

FIGURE 4. The wedge Σ .

(1

Definition 6.1. We call a labeled wedge an assignment $\Phi : \Sigma \to \{N, S\}$ of a label N (which stands for non-separated) or S (which stands for separated) to each element of Σ .

Now, to each labeled wedge \mathcal{W} we assign a graph $\Gamma_{\mathcal{W}}$ in the following way. The vertex set of $\Gamma_{\mathcal{W}}$ is the wedge Σ , while the edges of $\Gamma_{\mathcal{W}}$ are labeled by the set $\{U, B, F\}$ and determined according to the following rules:




FIGURE 5. An example of a labeled wedge \mathcal{W} . The boxed pairs are separated.

- (1) if $(i, j) \in \Sigma$ is non-separated, then (i, j) has as its (unique) successor the vertex (i + 1, j + 1); we say that the edge $(i, j) \to (i + 1, j + 1)$ is an *upward edge* and we label it with U;
- (2) if (i, j) is separated, then (i, j) has two successors:
 - (i) first, we add the edge $(i, j) \rightarrow (1, j + 1)$, which we call forward edge and label it with F.
 - (ii) second, we add the edge $(i, j) \rightarrow (1, i + 1)$, which we call backward edge and label it with B.

In order to explain the names, note that following an upward or forward edge increases the width by 1, while following a backward edge (weakly) decreases it. Moreover, following an upward edge increases the height by 1, while the targets of both backward and forward edges have height 1.

Proposition 6.2. Let Γ_{W} the graph associated to the labeled wedge W. Then the following are true:

- (1) each vertex of a closed path of length n has height at most n;
- (2) the support of each closed path of length n intersects the set $\{(1,k) : 2 \le k \le n+1\};$
- (3) each vertex of a closed path of length n has width at most 2n;
- (4) for each $k \ge 1$, there exists at most one separated vertex in the k^{th} diagonal

$$D_k := \{(i, j) \in \Sigma : j - i = k\}$$

which is contained in the support of at least one closed path;

(5) there are at most $(2n)^{\sqrt{2n}}$ multi-cycles of length n.

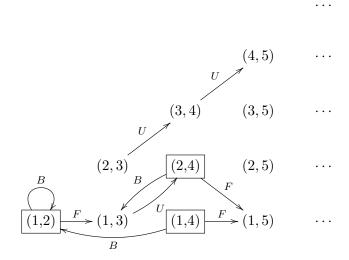


FIGURE 6. The graph $\Gamma_{\mathcal{W}}$ associated to the labeled wedge \mathcal{W} of Figure 5.

Note that (1), (2), (3) are sharp, as seen by the simple cycle

$$(1,4) \underbrace{\underbrace{U}}_{B} (2,5) \underbrace{U}_{B} (3,6)$$

Proof. (1) Let us first note that every closed path contains at least one backward edge, since the upward and forward edges always increase the height. Moreover, the endpoint of a backward edge has always height 1, and each edge increases the height by at most 1, hence the height of a vertex along the closed path is at most n.

(2) Since the target of each backward edge is (1, i + 1), where *i* is the height of the source of the edge, which is at most *n* by the previous point, then the target of each backward edge along the closed path belongs to the set $\{(1, k) : 2 \le k \le n + 1\}$.

(3) By the previous point, there is at least a vertex along the closed path with width at most n + 1. Since every move increases the width by at most 1, then the largest possible width of a vertex along the path is (n + 1) + (n - 1) = 2n.

(4) Let $v_k = (h_k, w_k)$ be the separated vertex in D_k with smallest height, if there is one. We claim that no vertex $(h_k + t, w_k + t)$ of D_k with $t \ge 1$ belongs to any closed path. Note by looking at the rules that, if a vertex v = (i, j) of height i > 1 is the target of some edge, then it must be the target of an upward edge, more precisely an edge from the vertex (i-1, j-1)immediately to the lower left of v, which then must be non-separated. Thus, since v_k is separated, the vertex (h_k+1, w_k+1) does not belong to any closed path; the claim then follows by induction on t, since, by the same reasoning, if (h_k+t+1, w_k+t+1) belongs to some closed path, then also (h_k+t, w_k+t) must belong to the same path.

(5) Let e_1, \ldots, e_r the backward edges along a multi-cycle γ of length n, and denote by v_i the source of e_i , and by h_i the height of v_i . Note that the set $\{v_1, \ldots v_r\}$ determines γ , as we can start from v_1 , follow the backward edge, and then follow upward or forward edges until we either close the loop or encounter another v_i , and then continue this way until we walk along all of γ . Moreover, we know that for each v_i there are at most 2n possible choices, as each v_i is separated and by (4) there is at most one for each diagonal D_k , and by (3) it must lie on some D_k with $k \leq 2n$. We now claim that

$$r \le \sqrt{2n}$$

which is then sufficient to complete the proof. Let us now prove the claim. By definition of multi-cycle, the targets of the e_i must be all distinct, and by rule (2)(ii) (see after Definition 6.1) these targets are precisely $(1, h_i + 1)$ with $1 \leq i \leq r$, hence all h_i must be distinct. Moreover, let us note that each e_i must be preceded along the multi-cycle by a sequence

$$(1,k) \rightarrow (2,k+1) \rightarrow \cdots \rightarrow (h_i,h_i+k-1)$$

of upward edges of length $h_i - 1$, and all such sequences for distinct *i* must be disjoint. Hence we have that all h_i are distinct and their total sum is at most the length of the multi-cycle, i.e. *n*. Thus we have

$$\frac{r^2}{2} \le \frac{r(r+1)}{2} = \sum_{i=1}^r i \le \sum_{i=1}^r h_i \le n$$

which proves the claim.

Theorem 6.3. Let \mathcal{W} be a labeled wedge. Then its associated graph Γ has bounded cycles, and its spectral determinant P(t) defines a holomorphic function in the unit disk. Moreover, the growth rate r of the graph Γ equals the inverse of the smallest real positive root of P(z), in the following sense: $P(z) \neq 0$ for $|z| < r^{-1}$ and, if r > 1, then $P(r^{-1}) = 0$.

Proof. By construction, the outgoing degree of any vertex of Γ is at most 2. Moreover, by Proposition 6.2 (5) the graph has bounded cycles, and the growth rate of the number $K(\Gamma, n)$ of multi-cycles is ≤ 1 , since

$$\limsup_{n} \sqrt[n]{(2n)^{\sqrt{2n}}} = \limsup_{n} e^{\frac{\sqrt{2}\log(2n)}{\sqrt{n}}} = 1.$$

The claim then follows by Theorem 4.3.

We shall sometimes denote as $r(\mathcal{W})$ the growth rate of the graph associated to the labeled wedge \mathcal{W} . We say that a sequence $(\mathcal{W}_n)_{n\in\mathbb{N}}$ of labeled wedges converges to \mathcal{W} if for each finite set of vertices $S \subseteq \Sigma = \{(i, j) \in \mathbb{N}^2 : 1 \leq i < j\}$ there exists N such for each $n \geq N$ the labels of the elements of S for \mathcal{W}_n and \mathcal{W} are the same.

Lemma 6.4. If a sequence of labeled wedges $(\mathcal{W}_n)_{n \in \mathbb{N}}$ converges to \mathcal{W} , then the growth rate of \mathcal{W}_n converges to the growth rate of \mathcal{W} .

Proof. Let $P_n(t)$ and P(t) denote respectively the spectral determinants of \mathcal{W}_n and \mathcal{W} . Then for each $k \geq 1$, the coefficient of t^k in $P_n(t)$ converges to the coefficient of t^k in P(t), because by Proposition 6.2 (1) and (3) the support of any multi-cycle of length k is contained in the finite subgraph $\{(i,j) : 1 \leq i < j \leq 2k\}$. Thus, since the modulus of the coefficient of t^k is uniformly bounded above by $(2k)^{\sqrt{2k}}$, then $P_n(t) \to P(t)$ uniformly on compact subsets of the unit disk. Thus, by Rouché's theorem, the smallest real positive zero of $P_n(t)$ converges to the smallest real positive zero of P(t), hence by Theorem 6.3 we have $r(\mathcal{W}_n) \to r(\mathcal{W})$.

7. Periodic wedges

Given integers $p \ge 1$ and $q \ge 0$ we define the equivalence relation $\equiv_{p,q}$ on \mathbb{N}^+ by saying that $i \equiv_{p,q} j$ if either:

- $\min\{i, j\} \le q$ and i = j; or
- $\min\{i, j\} \ge q+1 \text{ and } i \equiv j \mod p.$

Note that if q = 0 the equivalence relation $\equiv_{p,q}$ is simply the congruence modulo p. A set of representatives for the equivalence classes of $\equiv_{p,q}$ is the set $\{1, 2, \ldots, p+q\}$. The equivalence relation induces an equivalence relation on the set $\mathbb{N}^+ \times \mathbb{N}^+$ of ordered pairs of integers by $(i, j) \equiv_{p,q} (k, l)$ if $i \equiv_{p,q} k$ and $k \equiv_{p,q} l$. Moreover, it also induces an equivalence relation on the set of *unordered pairs* of integers by declaring that the unordered pair $\{i, j\}$ is equivalent to $\{k, l\}$ if either $(i, j) \equiv_{p,q} (k, l)$ or $(i, j) \equiv_{p,q} (l, k)$.

Definition 7.1. A labeled wedge is periodic of period p and pre-period q if the following two conditions hold:

- any two pairs (i, j) and (k, l) such that $\{i, j\} \equiv_{p,q} \{k, l\}$ have the same label;
- if $i \equiv_{p,q} j$, then the pair (i, j) is non-separated.

If q = 0, the labeled wedge will be called purely periodic.

A pair (i, j) with $i \equiv_{p,q} j$ will be called *diagonal*; hence the second point in the definition can be rephrased as "every diagonal pair is non-separated".

7.1. The finite model. Given a periodic wedge \mathcal{W} of period p and preperiod q, with associated (infinite) graph Γ , we shall now construct a finite graph Γ^F which captures the essential features of the infinite graph Γ , in particular its growth rate.

The set of vertices of Γ^F is the set of $\equiv_{p,q}$ -equivalence classes of nondiagonal, unordered pairs of integers. A set of representatives of $V(\Gamma^F)$ is the set

$$\Sigma_{p,q} := \{\{i, j\} : 1 \le i < j \le p + q\}.$$

The edges of Γ^F are induced by the edges of Γ , that is are determined by the following rules: if the unordered pair $\{i, j\}$ is non-separated, then $\{i, j\}$

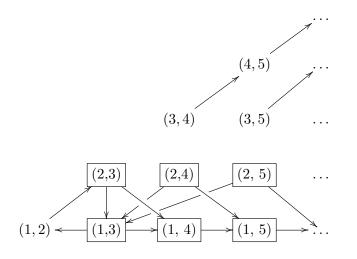


FIGURE 7. A periodic labeled wedge, of period p = 1 and pre-period q = 2, and its infinite graph. Note that the vertex (1,3) has infinitely many incoming edges.

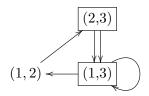


FIGURE 8. The finite model of the infinite graph associated to the labeled wedge of Figure 7, of period p = 1 and preperiod q = 2.

has one outgoing edge, namely $\{i, j\} \rightarrow \{i + 1, j + 1\}$; while if $\{i, j\}$ is separated, then $\{i, j\}$ has the two outgoing edges $\{i, j\} \rightarrow \{1, i + 1\}$, and $\{i, j\} \rightarrow \{1, j + 1\}$.

The main result of this section is the following.

Proposition 7.2. Let \mathcal{W} be a periodic labeled wedge, with associated (infinite) graph Γ . Then the growth rate of Γ equals the growth rate of its finite model Γ^F .

In order to prove the Proposition, we shall also introduce an intermediate finite graph, which we call the *finite 2-cover* of Γ^F , and denote $\Gamma^{(2)}$.

The set of vertices of $\Gamma^{(2)}$ is the set of $\equiv_{p,q}$ -equivalence classes of nondiagonal, ordered pairs of integers, and the edges are induced by the edges of Γ in the usual way. The reason to introduce the intermediate graph $\Gamma^{(2)}$ is that Γ^F does not inherit the labeling of edges from Γ , as backward and forward edges in Γ may map to the same edge in Γ^F , while $\Gamma^{(2)}$ naturally inherits the labels.

Proof of Proposition 7.2. Let Γ be the graph associated to a periodic labeled wedge.

(1) First, let us observe that no diagonal vertex is contained in the support of any closed path of Γ : in fact, every diagonal vertex is non-separated, and its outgoing edge leads to another diagonal vertex with larger height, hence the path can never close up. Thus, we can construct the subgraph Γ^{ND} by taking as vertices all pairs which are non-diagonal, and as edges all the edges of Γ which do not have either as a source or target a diagonal pair. By what has been just said, the growth rate of Γ and Γ^{ND} is the same,

$$r(\Gamma^{ND}) = r(\Gamma).$$

(2) Since the maps

$$\Gamma^{ND} \to \Gamma^{(2)} \to \Gamma^F$$

are given by quotienting with respect to equivalence relations, they are both weak covers of graphs. Thus, since both $\Gamma^{(2)}$ and Γ^F are finite, by Lemma 5.4, the growth rates of $\Gamma^{(2)}$ and Γ^F are the same.

- (3) We are now left with proving that the growth rate of Γ^{ND} is the same as the growth rate of $\Gamma^{(2)}$. Since the cardinality of the fiber of the projection $\Gamma^{ND} \to \Gamma^{(2)}$ is infinite, the statement is not immediate. Note that the finite 2-cover $\Gamma^{(2)}$ is a graph with labeled edges: indeed, if $(i, j) \equiv_{p,q} (k, l)$, then $(1, i + 1) \equiv_{p,q} (1, k + 1)$, and so on, thus the labeling of $\Gamma^{(2)}$ inherited from Γ is well-defined, and the graph map $\Gamma^{ND} \to \Gamma^{(2)}$ preserves the labels.
- (4) Let us call *backtracking* a path in Γ or $\Gamma^{(2)}$ such that at least one of its edges is labeled by B (= backward), and *non-backtracking* otherwise. Now let us note the following:
 - (a) Every closed path in Γ is backtracking; in fact, following any edge which is upward or forward increases the height, thus a path in Γ made entirely of U and F edges cannot close up.
 - (b) Every closed path in Γ passes through the finite set

$$S = \{ (1,h) : 2 \le h \le p + q + 1 \}.$$

In order to prove this, we first prove that any element in the support of any closed path in Γ has height at most p + q. In order to do so, let us fix a diagonal $D_k = \{(i, j) : j - i = k\}$. By periodicity, either there is a separated pair (i, j) in D_k of height $i \leq p + q$, or all elements of D_k are non-separated; in the latter case, no element of D_k is part of any closed path, since any path based at an element of D_k is non-backtracking. In the first case, let (i_0, j_0) be the separated pair with smallest height in D_k ; then, only the elements with height less than i_0 can be part of any closed path, and $i_0 \leq i \leq p + q$, so the first claim is proven. As a consequence, the target of any *B*-labeled edge which belongs to some closed path is of type (1, h + 1), where

 $h \leq p + q$ is the height of the source, hence the target belongs to S.

- (c) Every backtracking closed path in $\Gamma^{(2)}$ has at least one *B*-labeled edge, hence the target of such *B*-labeled edge lies in the set $\pi(S)$, and every lift to Γ starting from an element of *S* must end in the target of a *B*-labeled edge in Γ , hence must end in *S*.
- (5) Finally, let us note that for each n, the number of non-backtracking paths of length n in $\Gamma^{(2)}$ is at most the cardinality of $V(\Gamma^{(2)})$; indeed, from each vertex there is at most one edge labeled U or F, thus for each vertex of $\Gamma^{(2)}$ there is at most one non-backtracking path of length n based at it.
- (6) Let us now put together the previous statements. Indeed, by (4)(a)(b) every closed path in Γ passes through S, hence we can apply Lemma 5.3 (1) and get that

$$r(\Gamma^{ND}) \le r(\Gamma^{(2)}).$$

To prove the other inequality, let us note that by (4)(b)-(c) we know that Lemma 5.3 (2) applies with \mathcal{G} the set of backtracking closed paths in $\Gamma^{(2)}$. Moreover, by point (5) above we have that the number of non-backtracking paths is bounded independently of n: thus we can write

$$C(\Gamma^{(2)}, n) = \# \left\{ \begin{array}{l} \text{backtr. closed} \\ \text{paths of length } n \end{array} \right\} + \# \left\{ \begin{array}{l} \text{non-backtr. closed} \\ \text{paths of length } n \end{array} \right\} \leq \\ \leq n \sum_{k=0}^{L} C(\Gamma^{ND}, n+k) + \# V(\Gamma^{(2)}) \\ \text{from which follows} \end{array}$$

from which follows

$$r(\Gamma^{(2)}) \le r(\Gamma^{ND})$$

as required.

When dealing with purely periodic external angles, we shall also need the following lemma.

Lemma 7.3. Let W_1 and W_2 be two labeled wedges which are purely periodic of period p. Suppose moreover that for every pair (i, j) with $i, j \neq 0 \mod p$ the label of (i, j) in W_1 equals the label in W_2 . Then the finite models Γ_1^F and Γ_2^F are isomorphic graphs. As a consequence, the growth rates of W_1 and W_2 are equal.

Proof. Let $\{i, j\} \in \Sigma_{p,0}$ an equivalence class of unordered pairs. If neither i nor j are divisible by p, then the label of $\{i, j\}$ is the same in \mathcal{W}_1 and \mathcal{W}_2 , hence the outgoing edges from $\{i, j\}$ are the same in Γ_1^F and Γ_2^F . Suppose on the other hand that $i \equiv 0 \mod p$ (hence, $j \not\equiv 0 \mod p$ because the pair

is non-diagonal). Then, if the pair $\{p, j\}$ is non-separated, then its only outgoing edge goes to $\{p+1, j+1\} = \{1, j+1\}$ in $\Sigma_{p,0}$. On the other hand, if $\{p, j\}$ is separated, then its two possible outgoing edges are $\{1, p+1\}$ and $\{1, j+1\}$. However, the pair $\{1, p+1\}$ is diagonal, hence no vertex in the graph has such label. Thus, independently of whether $\{p, j\}$ is separated, it has exactly one outgoing edge with target $\{1, j+1\}$, proving the claim. \Box

8. Application to core entropy

8.1. From external angles to wedges. We shall now apply the theory of labeled wedges to the core entropy. As we have seen in Section 3, Thurston's algorithm allows one to compute the core entropy for periodic angles θ ; in order to interpolate between periodic angles of different periods, we shall now define for any angle $\theta \in \mathbb{R}/\mathbb{Z}$ a labeled wedge \mathcal{W}_{θ} , and thus an infinite graph Γ_{θ} as described in the previous sections.

Recall that for each $i \geq 1$ we denote $x_i(\theta) := 2^{i-1}\theta \mod 1$, which we see as a point in S^1 . For each pair (i, j) which belongs to Σ , we label (i, j) as *non-separated* if $x_i(\theta)$ and $x_j(\theta)$ belong to the same element of the partition P_{θ} , or at least one of them lies on the boundary of the partition. If instead $x_i(\theta)$ and $x_j(\theta)$ belong to the interiors of two different intervals of P_{θ} , then we label the pair (i, j) as *separated*. The labeled wedge just constructed will be denoted \mathcal{W}_{θ} , and its associated graph Γ_{θ} . The main quantity we will work with is the following:

Definition 8.1. For each external angle $\theta \in \mathbb{R}/\mathbb{Z}$, we define its growth rate r_{θ} to be the growth rate of the (infinite) graph Γ_{θ} associated to the labeled wedge W_{θ} constructed above.

In this section we shall prove the following theorem, which immediately implies Theorem 1.2:

Theorem 8.2. The function $\theta \to \log r_{\theta}$ is continuous, and coincides with the core entropy $h(\theta)$ for rational values of θ .

In order to prove the theorem, we shall first prove that if θ is periodic, the labeled wedge \mathcal{W}_{θ} is periodic of the same period and pre-period.

Lemma 8.3. If θ is periodic for the doubling map of period p and pre-period q, then the labeled wedge W_{θ} is periodic of the same period and pre-period.

Proof. Let θ have period p and pre-period q. By definition of the equivalence relation $\equiv_{p,q}$, we have $i \equiv_{p,q} j$ if and only if $2^{i-1}\theta \equiv 2^{j-1}\theta \mod 1$, which proves the first condition in the definition of periodic wedge. Moreover, if (i, j) is a diagonal pair, then $x_i(\theta) \equiv x_j(\theta)$, hence the pair (i, j) is non-separated, verifying the second condition.

Using the results of the previous section, we are now ready to prove that the logarithm of the growth rate of Γ_{θ} coincides with the core entropy for rational angles, proving the first part of Theorem 8.2.

Theorem 8.4. Let θ be a rational angle, let Γ_{θ} be the infinite graph associated to the labeled wedge W_{θ} , and let r_{θ} be the growth rate of Γ_{θ} . Then we have the identity

$$h(\theta) = \log r_{\theta}$$

Proof. Let Γ_{θ}^{F} be the finite model of Γ_{θ} as described in Section 7.1. By unraveling the definitions, the matrix M_{θ} constructed in section 3 is exactly the adjacency matrix of the finite model Γ_{θ}^{F} . By Proposition 7.2, the growth rate of Γ_{θ} coincides with the growth rate of its finite model Γ_{θ}^{F} . Moreover, by Lemma 4.5, the growth rate of Γ_{θ}^{F} coincides with the largest real eigenvalue of its adjacency matrix, that is the largest real eigenvalue of M_{θ} . Thus, by Theorem 3.1 its logarithm is the core entropy $h(\theta)$.

8.2. Continuity of core entropy. We shall now prove the second part of Theorem 8.2, namely that the function $\theta \mapsto r_{\theta}$ is continuous.

Proposition 8.5. For each angle $\theta \in \mathbb{R}/\mathbb{Z}$, the one-sided limits

$$r_{\theta}^{+} := \lim_{\theta' \to \theta^{+}} r_{\theta'}, \qquad r_{\theta}^{-} := \lim_{\theta' \to \theta^{-}} r_{\theta'}$$

exist. Moreover, if θ is not purely periodic we have $r_{\theta}^+ = r_{\theta}^- = r_{\theta}$.

Proof. As $\theta' \to \theta^+$, the labeled wedge $\mathcal{W}_{\theta'}$ stabilizes. In fact, for each i consider the position of $x_i(\theta) := 2^{i-1}\theta \mod 1$ with respect to the partition P_{θ} . If $x_i(\theta) \not\equiv \theta/2, (\theta+1)/2 \mod 1$, then, for all θ' in a neighborhood of θ , $x_i(\theta')$ lies on the same side of the partition. Otherwise, note that for any $i \in \{0, 1\}$ and $j \geq 1$, the functions $\varphi_i(\theta) := \frac{\theta}{2} + \frac{i}{2} \mod 1$ and $x_j(\theta) := 2^{j-1}\theta \mod 1$ are both continuous and orientation preserving but have different derivative: thus, for all $\theta' > \theta$ close enough to θ , the point $x_i(\theta')$ lies on one side of the partition, and for $\theta' < \theta$ close enough to θ lies on the other side. Thus, the limits

$$\mathcal{W}^+_{\theta} := \lim_{\theta' \to \theta^+} \mathcal{W}_{\theta'}, \qquad \mathcal{W}^-_{\theta} := \lim_{\theta' \to \theta^-} \mathcal{W}_{\theta'}$$

exist, and are both equal to \mathcal{W}_{θ} if θ is not purely periodic, because then no $x_i(\theta)$ with $i \geq 1$ lies on the boundary of the partition. The claim then follows by Lemma 6.4.

This proves continuity of r_{θ} at all angles which are not purely periodic. We shall now deal with the purely periodic case, where for the moment we only know that the left-hand side and right-hand side limits of r_{θ} exist.

Lemma 8.6. Let θ be purely periodic of period p. Then \mathcal{W}_{θ} , \mathcal{W}_{θ}^+ and \mathcal{W}_{θ}^- are purely periodic of period p, and differ only in the labelings of pairs (i, j) with either $i \equiv 0 \mod p$ or $j \equiv 0 \mod p$.

Proof. Let θ be purely periodic of period p. Note that $x_i(\theta)$ lies on the boundary of the partition P_{θ} if and only if $i \equiv 0 \mod p$. Thus, for all the pairs (i, j) for which neither component is divisible by p, the label of (i, j) is continuous across θ , proving the second statement. Now we shall show

that if for all $\theta' > \theta$ and close enough to θ one has $x_p(\theta)$ on one side of the partition, then also $x_{pk}(\theta)$ is on the same side for each $k \ge 1$. This will prove that \mathcal{W}_{θ}^+ is purely periodic of period p. The proof for \mathcal{W}_{θ}^- is symmetric, and \mathcal{W}_{θ} is purely periodic of period p by Lemma 8.3. In order to prove the remaining claim, let us denote by $\varphi_i(\theta) := \frac{\theta}{2} + \frac{i}{2}, i = 0, 1$; since θ is purely periodic, there exists $j \in \{0, 1\}$ such that $x_{pk}(\theta) = \varphi_j(\theta)$ for all $k \ge 1$. Now, note that for each $k \ge 1$ the derivatives satisfy the inequality $x'_{pk}(\theta) > \varphi'_j(\theta)$, thus for each $k \ge 1$ there exists $\epsilon > 0$ such that for each $\theta' \in (\theta, \theta + \epsilon)$ one has $x_{pk}(\theta') > \varphi_j(\theta')$, hence the points $x_{pk}(\theta')$ all belong to the same side of the partition independently of k, as required. \Box

Proposition 8.7. If θ is purely periodic of period p, then the (infinite) graphs Γ_{θ} , Γ_{θ}^+ and Γ_{θ}^- , associated respectively to W_{θ} , W_{θ}^+ and W_{θ}^- have the same growth rate, i.e. we have the equality

$$r_{\theta} = r_{\theta}^+ = r_{\theta}^-.$$

Proof. By Lemma 8.6 and Lemma 7.3, the graphs Γ_{θ} , Γ_{θ}^+ and Γ_{θ}^- have the same finite form, hence by Proposition 7.2 they have the same growth rate, proving the claim.

The Proposition thus completes the proofs of Theorem 8.2 and Theorem 1.2.

8.3. **Hölder continuity.** By making the previous continuity arguments quantitative, we get the following

Proposition 8.8. Let $\theta \in \mathbb{Q}/\mathbb{Z}$ such that $h(\theta) > 0$. Then there exists a neighbourhood U of θ , and positive constants C, α such that

$$|h(\theta) - h(\theta_1)| \le C|\theta - \theta_1|^{\alpha}$$

for any $\theta_1 \in U$.

Proof. Let $\theta \in \mathbb{Q}/\mathbb{Z}$, and denote by $s = e^{-h(\theta)}$ the smallest real zero of $P_{\theta}(t)$. The proof is a simple quantitative version of Rouché's theorem. Let C_0 be the minimum distance, in S^1 , between distinct elements $x_i(\theta)$ of the forward orbit of θ . Given another angle θ_1 , denote $s_1 = e^{-h(\theta_1)}$ the smallest real zero of $P_{\theta_1}(t)$, and choose n such that

(2)
$$2^{-2n-2}C_0 \le |\theta_1 - \theta| \le 2^{-2n}C_0.$$

Then, by looking at how $x_i(\theta)$ moves with respect to the partition P_{θ} , we realize that, for $i, j \in \{1, \ldots, 2n\}$, the pair (i, j) is separated for θ if and only if it is separated for θ_1 . By construction, the n^{th} coefficient of $P_{\theta}(t)$ depends only on multi-cycles of total length n, and by Proposition 6.2 (3) all such multi-cycles live on the subgraph $\{(i, j) : 1 \leq i < j \leq 2n\}$, hence the first n coefficients of $P_{\theta}(t)$ and $P_{\theta_1}(t)$ coincide. Thus we can write

(3)
$$P_{\theta_1}(s_1) - P_{\theta}(s_1) = \sum_{k=n}^{\infty} c_k s_1^k \le C_1(s')^n$$

for some $C_1 > 0$ and $s' \in (s_1, 1)$, where we used that $|c_k| \leq 2(2k)^{\sqrt{2k}}$ by Proposition 6.2 (5). Now, using $P_{\theta}(s) = P_{\theta_1}(s_1) = 0$ we have

(4)
$$P_{\theta_1}(s_1) - P_{\theta}(s_1) = P_{\theta}(s) - P_{\theta}(s_1) = (s - s_1)^k f(s_1)$$

where $k \ge 1$ is the order of the zero of P_{θ} at s and f(z) is a holomorphic function, with $f(s) \ne 0$. By combining (3), (4) and (2), we get

$$|s-s_1| \le C_2(s')^{n/k} \le C_3 |\theta - \theta_1|^{\alpha}$$

with $\alpha = \frac{-\log s'}{2k \log 2}$, which implies the claim as $h(\theta) = -\log s$.

We shall now prove that h is not Hölder continuous at points where $h(\theta) = 0$. This is related to the presence of small copies of the Mandelbrot set everywhere near the boundary of M: in fact, one can control the rescaling of entropy at the small copies quite explicitly, yielding the following result.

Proposition 8.9. Let $\theta \in \mathbb{R}/\mathbb{Z}$ such that $h(\theta) = 0$. Then h is not Hölder continuous at θ .

Proof. Let $\theta \in \mathbb{R}/\mathbb{Z}$ such that $h(\theta) = 0$, and fix n a prime number. Then θ lies within distance at most $\frac{1}{2^n-1}$ of a purely periodic parameter φ_n for the doubling map of period n. The external ray of angle φ_n lands at the root of a hyperbolic component of period n, and there is a corresponding small copy of the Mandelbrot set with this root. Thus, there is an angle θ_n whose ray lands at the tip of this small Mandelbrot set, such that $|\theta_n - \varphi_n| \leq 2^{-n}$ (see [Do1]). The map f_{θ_n} is a tuning of the superattracting map f_{φ_n} and the map $f_{1/2}$ at the real tip of the Mandelbrot set, which has entropy $h(1/2) = \log 2$. Hence we have the formula (see [Ti], Proposition 9.3).

$$h(\theta_n) = \max\left\{h(\varphi_n), \frac{\log 2}{n}\right\} \ge \frac{\log 2}{n}.$$

Using that $h(\theta) = 0$, we have the inequality

$$|h(\theta) - h(\theta_n)| = h(\theta_n) \ge \frac{\log 2}{n},$$

which combined with $|\theta - \theta_n| \leq 3 \cdot 2^{-n}$ shows that *h* is not Hölder continuous at θ .

References

- [AF] L. ALSEDÀ, N. FAGELLA, Dynamics on Hubbard trees, Fund. Math. 164 (2000), no. 2, 115–141.
- [AM] M. ARTIN, B. MAZUR, On periodic points, Ann. of Math. (2) 81 (1965), 82-99.
- [BS] H. BRUIN, D. SCHLEICHER. Hausdorff dimension of biaccessible angles for quadratic polynomials, available at arXiv:1205.2544v2 [math.DS].
- [CDS] D. CVETKOVIC, M. DOOB, H. SACHS, Spectra of graphs, Academic Press, 1980.
- [Do1] A. DOUADY, Algorithms for computing angles in the Mandelbrot set, in Chaotic dynamics and fractals (Atlanta, Ga., 1985), Notes Rep. Math. Sci. Engrg., 2, 155– 168, Academic Press, Orlando, FL, 1986.

- [Do2] A. DOUADY, Topological entropy of unimodal maps: monotonicity for quadratic polynomials, in Real and complex dynamical systems (Hillerød, 1993), NATO Adv. Sci. Inst. Ser. C Math. Phys. Sci. 464, 65–87.
- [DH] A. DOUADY, J. HUBBARD, Étude dynamique des polynômes complexes. Parties I, II, Publications Mathématiques d'Orsay, 1984-85.
- [DS] D. DUDKO, D. SCHLEICHER, *Core entropy of quadratic polynomials*, available at arXiv:1412.8760v1 [math.DS]. With an appendix by W. Jung.
- [Ga] Y. GAO, Dynatomic curves and core entropy of polynomials, PhD thesis, Université d'Angers, 2013.
- [Ju] W. JUNG, Core entropy and biaccessibility of quadratic polynomials, available at arXiv:1401.4792 [math.DS].
- [Li] T. LI, A monotonicity conjecture for the entropy of Hubbard trees, PhD thesis, SUNY Stony Brook, 2007.
- [Mc] C. T. MCMULLEN, Entropy and the clique polynomial, J. Topol. 8 (2015), no. 1, 184–212.
- [MS] P. MEERKAMP, D. SCHLEICHER, Hausdorff dimension and biaccessibility for polynomial Julia sets, Proc. Amer. Math. Soc. 141 (2013), no. 2, 533–542.
- [MT] J. MILNOR, W. THURSTON, On iterated maps of the interval, in Dynamical systems (College Park, MD, 1986-87), Lecture Notes in Math. 1342, 465-563, Springer, Berlin, 1988.
- [MW] B. MOHAR, W. WOESS, A survey on spectra of infinite graphs, Bull. London Math. Soc. 21 (1989), no. 3, 209–234.
- [Pe] C. PENROSE, On Quotients of the Shift Associated with Dendrite Julia Sets of Quadratic Polynomials, PhD thesis, University of Warwick, 1990.
- [PP] W. PARRY, M. POLLICOTT, Zeta functions and the periodic orbit structure of hyperbolic dynamics, Astérisque 187-188 (1990).
- [Po] A. POIRIER, Critical portraits for postcritically finite polynomials, Fund. Math. 203 (2009), no. 2, 107–163.
- [Ru] D. RUELLE, Dynamical zeta functions and transfer operators, Notices Amer. Math. Soc. 49 (2002), no. 8, 887–895.
- [Sm] S. SMIRNOV, On supports of dynamical laminations and biaccessible points in polynomial Julia sets, Colloq. Math. 87 (2001), no. 2, 287–295.
- [Th1] D. THURSTON, From rubber bands to rational maps, preprint, 2013.
- [Th2] W. THURSTON, On the geometry and dynamics of iterated rational maps, in Complex dynamics, edited by D. Schleicher and N. Selinger and with an appendix by Schleicher, A K Peters, Wellesley, MA, 2009, 3–137.
- [Th3] W. THURSTON, Entropy in dimension one, in Frontiers in Complex Dynamics: In Celebration of John Milnor's 80th Birthday, edited by A. Bonifant, M. Lyubich, and S. Sutherland, Princeton, 2014.
- [TBGHKTT] W. THURSTON, H. BAIK, Y. GAO, J. HUBBARD, K. LINDSEY, L. TAN, D. THURSTON, *Degre-d invariant laminations*, manuscript in preparation.
- [Ti] G. TIOZZO, Topological entropy of quadratic polynomials and dimension of sections of the Mandelbrot set, Adv. Math. 273 (2015), 651–715.
- [Ti2] G. TIOZZO, Galois conjugates of entropies of real unimodal maps, available at arXiv:1310.7647 [math.DS].
- [Ts] M. TSUJII, A simple proof for monotonicity of entropy in the quadratic family, Ergodic Theory Dynam. Systems, 20 (2000), no. 3, 925–933.
- [Za] S. ZAKERI, Biaccessibility in quadratic Julia sets, Ergodic Theory Dynam. Systems 20 (2000), no. 6, 1859–1883.
- [Zd] A. ZDUNIK, On biaccessible points in Julia sets of polynomials, Fund. Math. 163 (2000), no. 3, 277–286.

GIULIO TIOZZO YALE UNIVERSITY giulio.tiozzo@yale.edu